Object-Oriented Software Engineering Practical Software Development using UML and Java

Chapter 3: Basing Software Development on Reusable Technology



3.1 Building on the Experience of Others

Software engineers should avoid re-developing software already developed

Types of reuse:

- Reuse of expertise
- Reuse of standard designs and algorithms
- Reuse of libraries of classes or procedures
- Reuse of powerful commands built into languages and operating systems
- Reuse of frameworks
- Reuse of complete applications



3.2 Reusability and Reuse in SE

Reuse and design for reusability should be part of the culture of software development organizations

But there are problems to overcome:

- Why take the extra time needed to develop something that will benefit *other* projects/customers?
- Management may only reward the efforts of people who create the visible 'final products'.
- Reusable software is often created in a hurry and without enough attention to quality.



A vicious cycle

Developers tend not develop high quality reusable components, so there is often little to reuse

To solve the problem, recognize that:

- This vicious cycle costs money
- Investment in reusable code is important
- Attention to *quality* of reusable components is essential
 - —So that potential reusers have confidence in them
 - —The quality of a software product is only as good as its lowest-quality reusable component
- Developing reusable components can often simplify design



3.3 Frameworks: Reusable Subsystems

A *framework* is reusable software that implements a generic solution to a generalized problem.

• It provides common facilities applicable to different application programs.

Principle: Applications that do different, but related, things tend to have quite similar designs



© Lethbridge/Laganière 2001

Frameworks to promote reuse

A framework is intrinsically incomplete

- Certain classes or methods are used by the framework, but are missing (*slots*)
- Some functionality is optional
 - Allowance is made for developer to provide it (hooks)
- Developers use the *services* that the framework provides
 - —Taken together the services are called the Application Program Interface (*API*)



Object-oriented frameworks

In the object oriented paradigm, a framework is composed of a library of classes.

- The API is defined by the set of all public methods of these classes.
- Some of the classes will normally be abstract



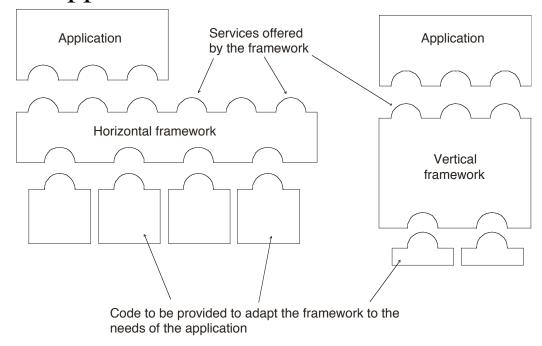
Examples of frameworks

- A framework for payroll management
- A framework for frequent buyer clubs
- A framework for university registration
- A framework for e-commerce web sites
- A framework for controlling microwave ovens



Types of frameworks

- •A *horizontal* framework provides general application facilities that a large number of applications can use
- •A *vertical* framework (*application framework*) is more 'complete' but still needs some slots to be filled to adapt it to specific application needs



3.4 The Client-Server Architecture

A distributed system is a system in which:

- computations are performed by *separate programs*
- ... normally running on separate pieces of hardware
- ... that *co-operate* to perform the task of the system.

Server:

• A program that provides a service for other programs that connect to it using a communication channel

Client

- A program that accesses a server (or several servers) to obtain services
- A server may be accessed by many clients simultaneously

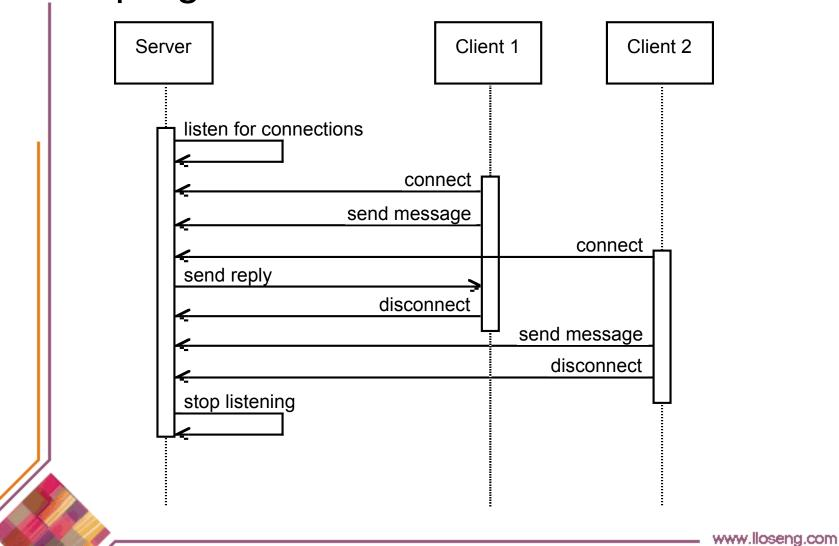


Sequence of activities in a client-server system

- 1. The server starts running
- 2. The **server waits for clients** to connect. (*listening*)
- 3. Clients start running and perform operations
 - Some operations involve requests to the server
- 4. When a client attempts to connect, the **server accepts the connection** (if it is willing)
- 5. The **server waits for messages** to arrive from connected clients
- 6. When a message from a client arrives, the **server takes some action** in response, then resumes waiting
- 7. Clients and servers continue functioning in this manner until they decide to shut down or disconnect



A server program communicating with two client programs



Alternatives to the client server architecture

- Have a *single program* on one computer that does everything
- Have no communication
 - Each computer performs the work separately
- Have some mechanism other than client-server communication for exchanging information
 - —E.g. one program writes to a database; the other reads from the database



Advantages of client-server systems

- The work can be *distributed* among different machines
- The clients can access the server's functionality from a distance
- The client and server can be designed separately
- They can both be *simpler*
- All the *data can be kept centrally* at the server
- Conversely, data can be distributed among many different geographically-distributed clients or servers
- The server can be accessed *simultaneously* by many clients
- Competing clients can be written to communicate with the same server, and vice-versa



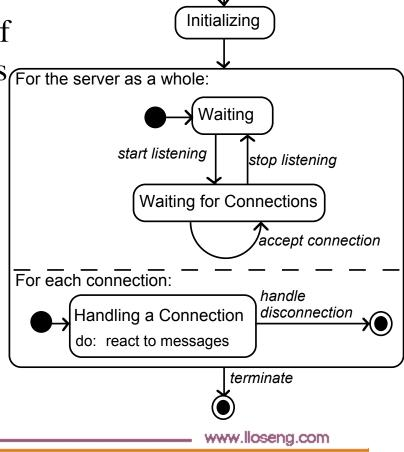
Example of client-server systems

- The World Wide Web
- Email
- Network File System
- Transaction Processing System
- Remote Display System
- Communication System
- Database System



Activities of a server

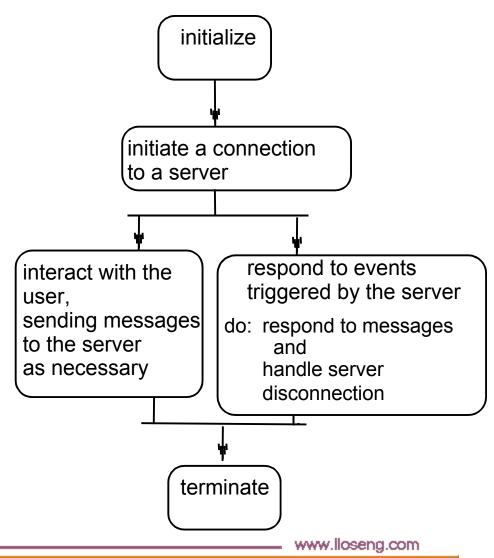
- 1. Initializes itself
- 2. Starts listening for clients
- 3. Handles the following types of events originating from clients (For the server as a whole:
 - 1. accepts connections
 - 2. responds to messages
 - 3. handles client disconnection
- May stop listening
- 1. Must cleanly terminate



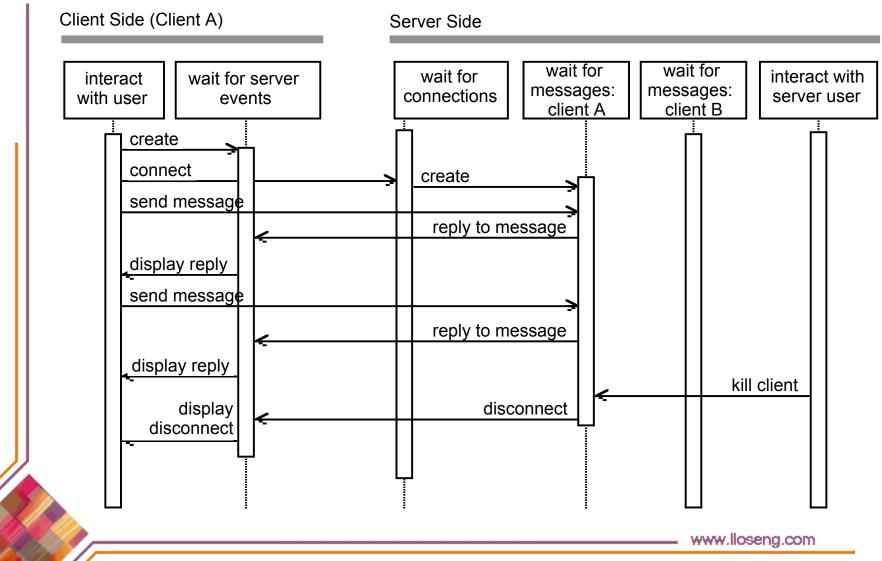


Activities of a client

- 1. Initializes itself
- 2. Initiates a connection
- 3. Sends messages
- 4. Handles the following types of events originating from the server
 - 1. responds to messages
 - 2. handles server disconnection
- 5. Must cleanly terminate



Threads in a client-server system



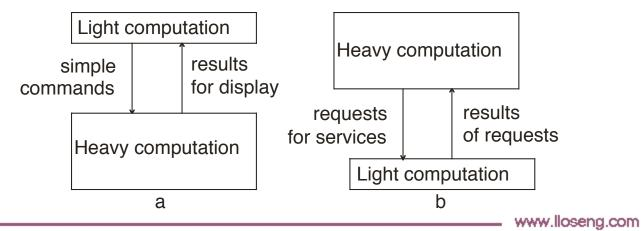
Thin- versus fat-client systems

Thin-client system (a)

- Client is made as small as possible
- Most of the work is done in the server.
- Client easy to download over the network

Fat-client system (b)

- As much work as possible is delegated to the clients.
- Server can handle more clients





Communications protocols

- The messages the client sends to the server form a *language*.
 - The server has to be programmed to understand that language.
- The messages the server sends to the client also form a language.
 - The client has to be programmed to understand that language.
- When a client and server are communicating, they are in effect having a conversation using these two languages
- The two languages and the rules of the conversation, taken together, are called the *protocol*



Tasks to perform to develop client-server applications

- 1. Design the primary work to be performed by both client and server
- 2. Design how the work will be distributed
- 3. Design the details of the set of messages that will be sent
- 4. Design the mechanism for
 - 1. Initializing
 - 2. Handling connections
 - 3. Sending and receiving messages
 - 4. Terminating



3.5 Technology Needed to Build Client-Server Systems

Internet Protocol (IP)

- Route messages from one computer to another
- Long messages are normally split up into small pieces

Transmission Control Protocol (TCP)

- Handles *connections* between two computers
- Computers can then exchange many IP messages over a connection
- Assures that the messages have been satisfactorily received

A host has an IP address and a host name

- Several servers can run on the same host.
- Each server is identified by a port number (0 to 65535).
- To initiate communication with a server, a client must know both the host name and the port number



Establishing a connection in Java

The java.net package

• Permits the creation of a TCP/IP connection between two applications

Before a connection can be established, the server must start *listening* to one of the ports:

```
ServerSocket serverSocket = new
    ServerSocket(port);
Socket clientSocket = serverSocket.accept();
```

For a client to connect to a server:

Socket clientSocket= new Socket(host, port);

Exchanging information in Java

- Each program uses an instance of
 - InputStream to receive messages from the other program
 - OutputStream to send messages to the other program
 - —These are found in package java.io

```
output = clientSocket.getOutputStream();
input = clientSocket.getInputStream();
```



Sending and receiving messages

• without any filters (raw bytes)

```
output.write(msg);
msg = input.read();
```

• or using DataInputStream / DataOutputStream filters

```
output.writeDouble(msg);
msg = input.readDouble();
```

• or using ObjectInputStream / ObjectOutputStream filters

```
output.writeObject(msg);
msg = input.readObject();
```



3.6 The Object Client-Server Framework (OCSF)

AbstractClient

openConnection sendToServer closeConnection connectionClosed connectionException connectionEstablished handleMessageFromServer

AbstractServer

listen stopListening close sendToAllClients

get Client Connections

clientConnected

clientDisconnected

clientException

serverStarted

serverStopped

listeningException

serverClosed

handleMessageFromClient

ConnectionToClient

sendToClient close setInfo getInfo



Using OCSF

Software engineers using OCSF *never* modify its three classes

They:

- *Create subclasses* of the abstract classes in the framework
- Call public methods that are provided by the framework
- Override certain slot and hook methods (explicitly designed to be overridden)

3.7 The Client Side

Consists of a single class: AbstractClient

- *Must* be subclassed
 - —Any subclass must provide an implementation for handleMessageFromServer
 - Takes appropriate action when a message is received from a server
- Implements the Runnable interface
 - —Has a run method which
 - Contains a loop that executes for the lifetime of the thread



The public interface of AbstractClient

Controlling methods:

- · openConnection
- · closeConnection
- · sendToServer

Accessing methods:

- ·isConnected
- · getHost
- ·setHost
- · getPort
- ·setPort
- · getInetAddress



The callback methods of AbstractClient

Methods that may be overridden:

- · connectionEstablished
- · connectionClosed

Method that *must* be implemented:

· handleMessageFromServer



Using AbstractClient

- Create a subclass of AbstractClient
- Implement handleMessageFromServer slot method
- Write code that:
 - —Creates an instance of the new subclass
 - -Calls openConnection
 - —Sends messages to the server using the **sendToServer** service method
- Implement the connectionClosed callback
- Implement the connectionException callback



Internals of AbstractClient

Instance variables:

- A **Socket** which keeps all the information about the connection to the server
- Two streams, an **ObjectOutputStream** and an **ObjectInputStream**
- A **Thread** that runs using **AbstractClient**'s run method
- Two variables storing the *host* and *port* of the server



3.8 The Server Side

Two classes:

- One for the thread which listens for new connections (AbstractServer)
- One for the threads that handle the connections to clients (ConnectionToClient)



The public interface of AbstractServer

Controlling methods:

- ·listen
- ·stopListening
- ·close
- · sendToAllClients

Accessing methods:

- ·isListening
- getClientConnections
- · getPort
- ·setPort
- · setBacklog



The callback methods of AbstractServer

Methods that may be overridden:

- · serverStarted
- · clientConnected
- · clientDisconnected
- · clientException
- · serverStopped
- ·listeningException
- ·serverClosed

Method that *must* be implemented:

· handleMessageFromClient



The public interface of ConnectionToClient

Controlling methods:

- · sendToClient
- ·close

Accessing methods:

- getInetAddress
- ·setInfo
- · getInfo



Using AbstractServer and ConnectionToClient

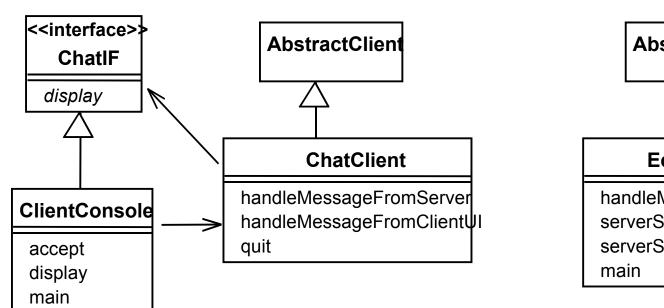
- Create a subclass of **AbstractServer**
- Implement the slot method handleMessageFromClient
- Write code that:
 - Creates an instance of the subclass of
 AbstractServer
 - Calls the **listen** method
 - Sends messages to clients, using:
 - the **getClientConnections** and **sendToClient** service methods
 - or sendToAllClients
- Implement one or more of the other callback methods



Internals of AbstractServer and ConnectionToClient

- The **setInfo** and **getInfo** methods make use of a Java class called **HashMap**
- Many methods in the server side are **synchronized**
- The collection of instances of ConnectionToClient is stored using a special class called **ThreadGroup**
- The server must pause from listening every 500ms to see if the **stopListening** method has been called
 - —if not, then it resumes listening immediately

3.11 An Instant Messaging Application: SimpleChat



AbstractServer

EchoServer

handleMessageFromClient serverStarted serverStopped main

ClientConsole can eventually be replaced by ClientGUI



The server

EchoServer is a subclass of AbstractServer

- The **main** method creates a new instance and starts it
 - It listens for clients and handles connections until the server is stopped
- The three *callback* methods just print out a message to the user
 - handleMessageFromClient,
 serverStarted and serverStopped
- The slot method handleMessageFromClient calls sendToAllClients
 - This echoes any messages



Key code in EchoServer

```
public void handleMessageFromClient
  (Object msg, ConnectionToClient client)
{
    System.out.println(
       "Message received: "
       + msg + " from " + client);
    this.sendToAllClients(msg);
}
```



The client

When the client program starts, it creates instances of two classes:

- · ChatClient
 - —A subclass of **AbstractClient**
 - -Overrides handleMessageFromServer
 - This calls the **display** method of the user interface
- · ClientConsole
 - —User interface class that implements the interface **ChatIF**
 - Hence implements **display** which outputs to the console
 - —Accepts user input by calling accept in its run method
 - —Sends all user input to the **ChatClient** by calling its **handleMessageFromClientUI**
 - This, in turn, calls **sendToServer**



Key code in ChatClient

```
public void handleMessageFromClientUI(
  String message)
  try
    sendToServer(message);
  catch(IOException e)
    clientUI.display (
       "Could not send message. " +
       "Terminating client.");
    quit();
```

Key code in ChatClient - continued

```
public void handleMessageFromServer(Object msg)
{
   clientUI.display(msg.toString());
}
```



3.12 Risks when reusing technology

• Poor quality reusable components

- —Ensure that the developers of the reusable technology:
 - follow good software engineering practices
 - are willing to provide active support

Compatibility not maintained

- —Avoid obscure features
- —Only re-use technology that others are also re-using



Risks when developing reusable technology

• Investment uncertainty

—Plan the development of the reusable technology, just as if it was a product for a client

The 'not invented here syndrome'

- —Build confidence in the reusable technology by:
 - Guaranteeing support
 - Ensuring it is of high quality
 - Responding to the needs of its users



Risk when developing reusable technology – continued

- Competition
 - —The reusable technology must be as useful and as high quality as possible
- **Divergence** (tendency of various groups to change technology in different ways)
 - —Design it to be general enough, test it and review it in advance



Risks when adopting a client-server approach

• Security

—Security is a big problem with no perfect solutions: consider the use of encryption, firewalls, ...

Need for adaptive maintenance

—Ensure that all software is forward and backward compatible with other versions of clients and servers

